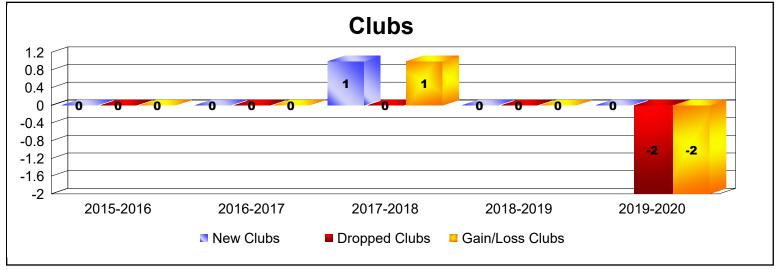
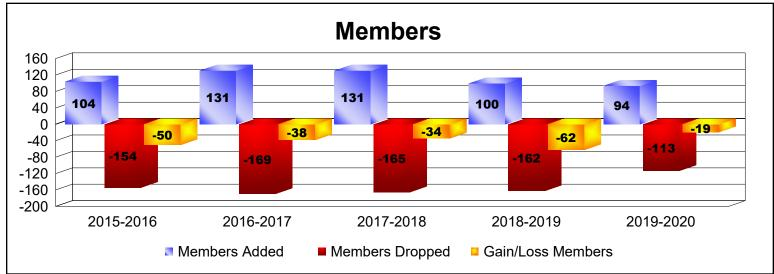
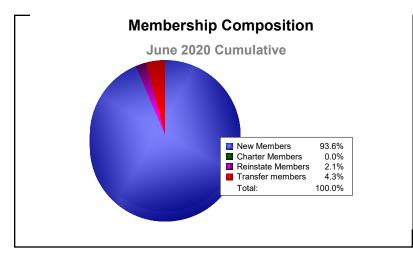
District 104 B

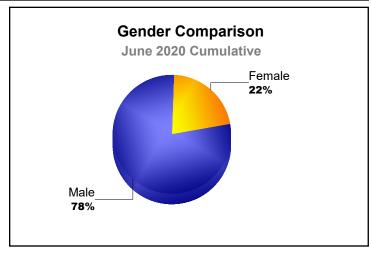
As of June 2020 Cumulative

Year	New Clubs	Dropped Clubs	Gain/ Loss Clubs	New Members	Charter Members	Reinstate Members	Transfer Members	Total Member Added	Total Members Dropped	Gain/ Loss Members
2015-2016	0	0	0	99	0	1	4	104	-154	-50
2016-2017	0	0	0	121	0	5	5	131	-169	-38
2017-2018	1	0	1	97	27	3	4	131	-165	-34
2018-2019	0	0	0	94	0	3	3	100	-162	-62
2019-2020	0	-2	-2	88	0	2	4	94	-113	-19
Average	0	0	0	100	5	3	4	112	-153	-41









MBR0065 Page 1 of 1 7/7/2020 3:45:22AM